## 12th Generation Intel<sup>®</sup> Core<sup>™</sup> Processors-**Desktop 65W Series**

Leadership performance, unparalleled value.



>>>> >>>>>								

Transformational productivity



Optimized workflows



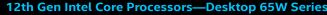
Performance cores (P-cores) and Efficient cores (E-cores)

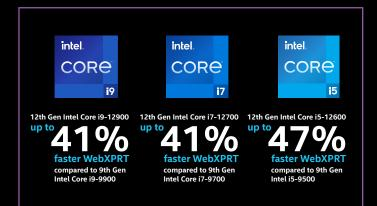


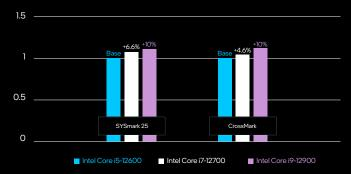
Intel<sup>®</sup> Thread Director optimizes workflows



12th Gen Intel Core Processors—Desktop 65W Series												
12th Gen Intel Core mobile processor	Processor cores	Processor threads	Number of P-cores	Number of E-cores	Intel Smart Cache	Max turbo frequency (GHz) up to		Base frequency (GHz)		Processor graphics	Max graphics frequency (GHz) up	Compare to this processor
						P-core	E-core	P-core	E-core		to	
i3-12100	4	8	4	0	12 MB	4.3	Not applicable (N/A)	3.3	N/A	Intel UHD Graphics 730	1.40	N/A
i3-12100F	4	8	4	0	12 MB	4.3	N/A	3.3	N/A	Intel UHD Graphics 730	N/A	N/A
i3-12300	4	8	4	0	12 MB	4.4	N/A	3.5	N/A	Intel UHD Graphics 730	1.45	N/A
i5-12400	6	12	6	0	18 MB	4.4	N/A	3.3	N/A	Intel UHD Graphics 730	1.45	AMD Ryzen 5 5600X
i5-12500	6	12	6	0	18 MB	4.6	N/A	3.0	N/A	Intel UHD Graphics 770	1.45	AMD Ryzen 7 5700G
i5-12600	10	12	6	0	20 MB	4.8	N/A	2.5	N/A	Intel UHD Graphics 770	1.45	AMD Ryzen 7 5800X
i7-12700	12	20	8	4	25 MB	4.8	3.6	2.1	1.6	Intel UHD Graphics 770	1.5	AMD Ryzen 9 5900X
i7-12700F	12	20	8	4	25 MB	4.8	3.6	2.1	1.6	Intel UHD Graphics 770	N/A	AMD Ryzen 9 5900X
i9-12900	16	24	8	8	30 MB	5.0	3.8	2.4	1.8	Intel UHD Graphics 770	1.55	AMD Ryzen 9 5900X
i9-12900F	16	24	8	8	30 MB	5.0	3.8	2.4	1.8	Intel UHD Graphics 770	N/A	Ryzen 9 5900X







12th Gen Intel Core i5 vs. 12th Gen Intel Core i7 vs. 12th Gen Intel Core i9

## Workloads

Testing by Intel as of 10/14/2021.

SYSmark 25 is a benchmark from the BAPCo consortium that measures the performance of Windows platforms. SYSmark 25 tests three usage scenarios: Productivity, Creativity, and Responsiveness. SYSmark contains real applications from ISVs such as Microsoft and Adobe.

CrossMark is an easy-to-run native cross-platform benchmark that measures overall system performance and system responsiveness using models of real-world applications. CrossMark supports devices running Windows, iOS, and macOS platforms. CrossMark is available for download in the Windows Store, iTunes, and the Mac App Store.

WebXPRT 4 is a browser benchmark that compares the performance of almost any web-enabled device. It contains HTML5, JavaScript, and WebAssembly-based scenarios created to mirror the tasks you do every day: Photo Enhancement, Organize Album Using Al, Stock Option Pricing, Encrypt Notes and OCR Scan using WASM, Sales Graphs, and Online Homework.

## Configurations

Processor: Intel Core i5-12600 processor (up to 4.8 GHz, 6 cores, 12 threads); Motherboard: PRIME Z690-A; Graphics: NVIDIA GeForce RTX 3080; GPU firmware: 94.02.42.C0.14; Memory: 64 GB DDR5, 4,400 MHz; Storage: 1 TB Samsung NVMe SSD; Display Resolution: 1920\*1080; PC BIOS: 703; OS: Windows 11 21H2; Power Mode: High Performance.

Processor: Intel Core i7-12700 processor (up to 4.9 GHz, 12 cores, 20 threads); Motherboard: PRIME Z690-A; Graphics: NVIDIA GeForce RTX 3080; GPU firmware: 94.02.42.C0.14; Memory: 64 GB DDR5, 4,400 MHz; Storage: 1 TB Samsung NVMe SSD; Display Resolution: 1920\*1080; PC BIOS: 703; OS: Windows 11 21H2; Power Mode: High Performance.

Processor: Intel Core i9-12900 processor (up to 5.2 GHz, 16 cores, 24 threads); Motherboard: PRIME Z690-A; Graphics: NVIDIA GeForce RTX 3080; GPU firmware 94.02.42.C0.14; Memory: 64 GB DDR5, 4,400 MHz; Storage: 1 TB Samsung NVMe SSD; Display Resolution: 1920\*1080; PC BIOS: 703; OS: Windows 11 21H2; Power Mode: High Performance.

Processor: Intel Core i5-9500 processor (up to 4.4 GHz, 6 Cores, 12 threads); Motherboard: PRIME Z390-A; Graphics: NVIDIA GeForce RTX 3080; GPU firmware: 94.02.42.C0.14; Memory: 64 GB DDR5, 4,400 MHz; Storage: 1 TB Samsung NVMe SSD; Display Resolution: 1920\*1080; PC BIOS: 1903; OS: Windows 11 21H2; Power Mode: High Performance.

Processor: Intel Core i7-9700 processor (up to 4.7GHz, 8 Cores, 16 threads); Motherboard: PRIME Z390-A; Graphics: NVIDIA GeForce RTX 3080; GPU firmware: 94.02.42.C0.14; Memory: 64 GB DDR5, 3,200 MHz; Storage: 1 TB Samsung NVMe SSD; Display Resolution: 1920\*1080; PC BIOS: 1903; OS: Windows 11 21H2; Power Mode: High Performance.

Processor: Intel Core i9-9900 processor (up to 5.0GHz, 8 Cores, 16 threads); Motherboard: PRIME Z390-A; Graphics: NVIDIA GeForce RTX 3080; GPU firmware: 94.02.42.C0.14; Memory: 64 GB DDR5, 3,200 MHz; Storage: 1 TB Samsung NVMe SSD; Display Resolution: 1920\*1080; PC BIOS: 1903; OS: Windows 11 21H2; Power Mode: High Performance.

Performance varies by use, configuration and other factors. Learn more at <u>www.Intel.com/PerformanceIndex</u>.

Performance results are based on testing as of dates shown in configurations and may not reflect all publicly available updates. See configuration disclosure for additional details.

No product or component can be absolutely secure.

Your costs and results may vary.

Intel technologies may require enabled hardware, software or service activation.

© Intel Corporation. Intel, the Intel logo, and other Intel marks are trademarks of Intel Corporation or its subsidiaries. Other names and brands may be claimed as the property of others.